

Real caravans for the outback

## 23 foot sample layouts

(Available in: CUSTOM BUILT | Standard width | Tandem axle)

Please note; we are full custom builders and have thousands of layouts to choose from ranging in size from 14 to 30 feet. In over 20 years of building Bushtracker caravans, no two have ever been the same as every customer has different needs and requirements.

Layouts do not affect your price. We coach you on your layout for about ten weeks or so from the time you order, while your suspension is being built and chassis components are being galvanised. Lifestyle choices and gear list can affect the layout, but you can have just about anything you want that works. However, some of the Optional Equipment can affect your Layout; so you really need to complete that list first, for your copy please <u>CONTACT US</u> and we will e-mail it to you.

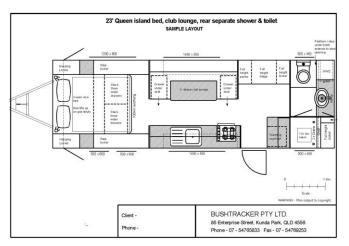


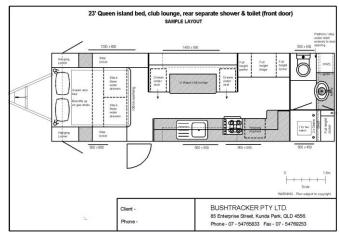
After talking with you about gear and style of travel, we can then get a group of layouts for you to work with. Normally, you would have a bit of a play with them, and then we would redraw it to scale to suit your needs. Layouts should really be your last concern, as we have said: You can have anything you want that works.

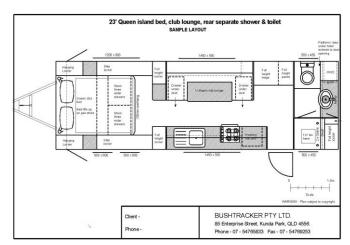
In this document there are various layouts to consider, but again they are only samples of directions to go in, there would be 20 to 50 variations for each one. One suggestion is you print off the template below; then take scissors and do a bit of cut and paste to start off with, and we will redraw it to scale.

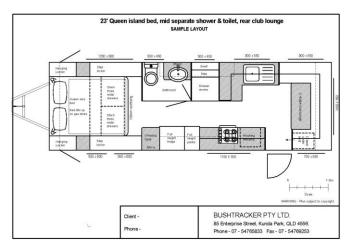
More interior photos and layout ideas can be seen on the Bushtracker owner's forum at: <u>PICTURE</u> GALLERY OF HIGH END TOP FINISHES

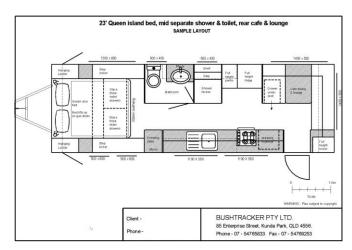
## **Sample layout directions**

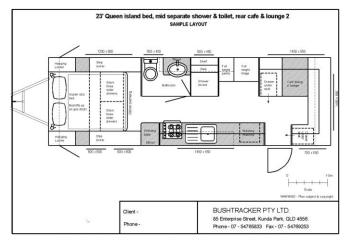


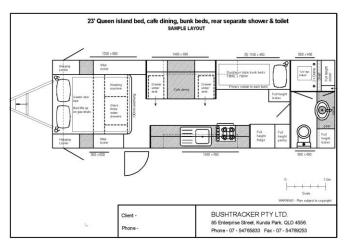


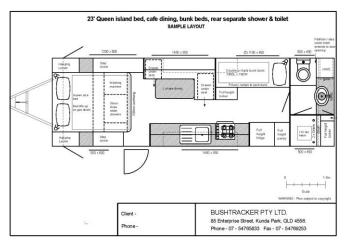












## OR... Design your own dream Bushtracker caravan: 23' Bushtracker template 1-0m Scale WARNING - Plan subject to copyright. BUSHTRACKER PTY LTD. Client -85 Enterprise Street, Kunda Park, QLD 4556. t, Phone -Phone - 07 - 54765833 Fax - 07 - 54769253 Island bed (dimensions can be varied to suit) Yacht | East West bed (full queen) Cafe dining 15/91/1/2019 **X** Backcase Mocket 'n Hanging Locker Drawer under seat Washing machine Drawe under Queen size bed Queen size bed Stack Locker with 2 shelves opens to vanity Storage under three Stack Bed lifts up on gas struts three wider L shape dining drawers оно Yacht style bed Full height Jocker 12V fan hatch under seat L shape dining (table 1100 x 500) Locker Bunk beds (dimensions can be varied to suit) Fridges Single beds (dimensions can be varied to suit) Compact combined shower / toilet 2,030mm U shape dining Single bed 2030mm long 900mm wide OHC 190L 3 way fridge Full Height on gas struts storage unde Stack three drawe DPP / 12VPP Drawe under seat Drawe under seat Bunk beds 1900L x 700W Hanging Locker 165L fridge Full Height 0 Linen Jocker Single bed 2030mm long 900mm wide on gas struts storage unde Benchtop (length to suit) Pantry / Locker (width to suit) 220L fridge Full Height Door